

NIDER SAFETY GUIDE

CONTENTS

- 03 ·· WELCOME
- 05 ·· ACCESSIBILITY
- 06 " BASIC RIDE INFORMATION
- 10 .. SPECIAL SERVICES
- 11 .. ADDITIONAL REQUIREMENTS
- 15 ·· KEY SYMBOLS/RATING SYSTEM
- 47 ·· APPROVED RIDES + ATTRACTIONS



WELCOME TO UNIVERSE®

Our goal is to make sure that you experience all the thrills and chills this theme park has to offer while staying safe. This instruction manual was created to assist you in making the correct decision on which rides are right for your use.



NICKELODEON UNIVERSE PROVIDES THESE SAFETY SYSTEMS:

Theme park rides incorporate safety systems designed by the manufacturer to accommodate people of average physical stature and body proportions. These safety systems may place restrictions on your ability to safely experience the ride. Guests with the following may want to reconsider riding the ride, as the rider may not be safely accommodated:

- History of heart problems
- Back or neck troubles
- Had recent surgery
- Currently pregnant
- · Body braces, leg or arm casts
- Restrictive devices
- Physical disabilities

The ride admission policy has been developed based on the recommendations of the manufacturer, past experience and evaluation of each ride, in regular and emergency operating conditions. The ultimate consideration is the ability of each person to endure the dynamics of each ride without risk of injury to the individual or other riders. Our ride operators are trained to make your visit a memorable one. However, they are not trained to transfer guests with mobility impairment in or out of the ride. It is essential that a responsible person accompany guests requiring such assistance. The responsible person assisting must be qualified to ride and capable of controlling the actions of the unqualified rider. Should additional assistance be needed, our central Guest Service desk is located near the Carousel at the north entrance of Nickelodeon Universe*.

ACCESSIBILITY IN NICKELODEON UNIVERSE

Nickelodeon Universe® retail shops and Guest Services are accessible to guests with mobility impairments. Dutchman's Deck Adventure Course, located on level two, is accessible to guests with mobility impairments by using the elevator located in West Market Square.

RESTROOMS

All restrooms in Nickelodeon Universe are accessible to guests with mobility impairments. Family restroom facilities are located in the southwest corner of the park, near Shell Shock and the north entrance to the park, near the Namco® Arcade and Midway.

TELEPHONES

Telephones are located at all main entrances of the Mall and have at least one phone that is accessible to guests in a wheelchair. TTY equipped phones are also available on level one.

BASIC RIDE INFORMATION

In order to ride independently, a rider must have:

- the ability to exhibit seated postural control under dynamic conditions of the ride
- appropriate center of gravity, control of upper torse (including neck and head), ability to hold on with one functioning arm, ability to brace self with one functioning leg
- minimum of two functioning extremities
- ability to enter/exit ride within specified parameters without endangering self or others
- mental capacity to be aware of the hazards, to self or others, of failure to ride in prescribed manner

Depending on the specific dynamics of each ride, the following may not be permitted:

 handheld infants, Milwaukee brace, cervical collar or neck brace, broken collarbone, full arm cast, braced arm cast, brace between legs or full leg cast

In case of an emergency, extreme weather conditions, mechanical problems or other interruptions, an evacuation may be required. Guests may need to maneuver across catwalks at high points of a ride and may need to go down steeply inclined catwalks or stairs.

A detailed explanation of this information can be found on pages 11 +12.

For safety reasons, large items such as strollers, wheelchairs, stuffed animals, clutch purses, shopping bags, umbrellas, crutches, cameras, etc., may be taken past the ride entrance, but may not be permitted on the ride. Headphones, cell phones, tablets, etc. may not be used on the rides. Please store such items in lockers or leave them with a non-rider. Ride operators will not be able to hold items belonging to guests.

SERVICE ANIMALS

Service animals can be accommodated on the following rides: Carousel Bench, Ghost Blasters, El Círculo del Cielo and Big Rigs. See an Operations Supervisor for specific information concerning your service animal.

CASTS + BRACES

Guests with a cast or leg or arm braces will be restricted from riding a ride where the cast, leg or arm braces may present a danger to the rider or others. If in doubt regarding your ability to safely experience a ride, consult with an Operations Supervisor. Entry through the special access entrance will be limited to the guests requiring the access and up to three escorts. Additional members in your party should enter the ride through the standard entrance and join the guest and escorts at the loading area. Special access entrances are intended to accommodate guests needing special assistance and not to bypass others waiting in line.

CHAPERONES

When a guest is required to be accompanied by a responsible chaperone, the responsible chaperone must be able to safely ride the ride, in addition to assisting the guest during entering and exiting and maintaining their postural control under the dynamics of the ride. Guests with mobility impairments shall have the option of riding two (2) consecutive times. After the second consecutive ride there may be an additional wait time prior to the individual repeating the same ride.

ADDITIONAL INFORMATION

SECURE LOOSE ARTICLES

Please leave all loose articles with a non-riding member of your party or in a provided cabinet at certain rides. Nickelodeon Universe is not responsible for lost, damaged or stolen articles.

UNIVERSE OF LIGHT

A nightly light show that spans much of the park and multiple floors on the south side of the Mall uses strobe lights and smoke effects. See our website or Guest Services for more complete schedule.

SMOKING POLICY

In accordance with Bloomington City Council Ordinance, Nickelodeon Universe prohibits smoking of any kind, including electronic devices. Smoking is allowed outside Mall of America, 25 feet or more from the entrance.

FOOD AND BEVERAGE

Please refrain from eating and drinking refreshments in the loading area or on rides.

APPROPRIATE ATTIRE

Nickelodeon Universe is a family oriented theme park and appropriate dress, shirts and shoes are required at all times. Graphics and language on clothing must be acceptable while in Nickelodeon Universe. Bathing suits are not allowed.

LINE JUMPING

Everyone should be given a fair opportunity to enjoy a ride as quickly as possible, therefore line jumping is not permitted under any circumstances.

CAMERA POLICY

Picture taking on most rides is not permitted due to safety reasons. Ride operators may not hold cameras for guests. Cameras are considered loose articles and must follow the loose articles policy. Cameras are permitted on El Círculo del Cielo Ferris Wheel and the bench of the Carousel.

LOST AND FOUND

All the items found in Nickelodeon Universe® are turned into Guest Services. If you lose an item on a ride, an immediate search may not be possible, but there will be a search for the article as soon as the opportunity is available.

GUESTS SEPARATED FROM THEIR PARTY

To prevent separation from your group, please supervise your children and establish a specific time and place to meet in Nickelodeon Universe. Remind all members of your group to ask a uniformed employee for help if they become separated or lost. Nickelodeon Universe will contact security immediately once a uniformed employee is notified. Parties can be reunited at Guest Services.

SPECIAL SERVICES

Nickelodeon Universe offers several services to accommodate everyone. Some rides in Nickelodeon Universe have a special access entrance, which is marked with an illustrated sign. All guests using this service, with up to three escorts, are asked to wait for assistance at the special access entrance. Mall of America has a limited supply of wheelchairs at Guest Services, located on level one, at all main entrances. A deposit is required. We urge guests to bring their own. Wheelchairs can be accommodated in the retail shops, arcade and game areas. All restrooms in Nickelodeon Universe are designed for wheelchair access. Service Animals, for guests who require them, are welcome in Nickelodeon Universe.



ADDITIONAL REQUIREMENT CRITERIA

In Nickelodeon Universe®, height requirements have been developed for safety and to maintain the ride manufacturer's recommendations. Some children under the height requirement may be able to ride certain rides with a chaperone. Shoes are required on all rides in Nickelodeon Universe except the Adventure Bay and Pineapple Poppers, where socks are required. Height requirements are enforced. The following criteria may be required to ride a particular ride safely:

1. ABILITY TO EXHIBIT INDEPENDENT SEATED POSTURAL CONTROL UNDER THE DYNAMIC CONDITIONS OF THE RIDE.

Explanation: The guest must have the body and spinal control to sit upright without aid of other people or devices and be able to maintain the proper riding posture even during bumping or other characteristic movements of the ride. Certain ride units, such as carousel figures, requires the ability to form a saddle posture with the guest's thighs.

2. APPROPRIATE CENTER OF GRAVITY.

Explanation: The guest's body must have the appropriate weight distribution for the ride.

3. CONTROL OF UPPER TORSO INCLUDING NECK AND HEAD.

Explanation: The guest must have sufficient muscle control to support his/her head, neck and upper torso during the course of the ride, including the dynamic motion of the ride.

4. MINIMUM OF TWO FUNCTIONING EXTREMITIES.

Explanation: Guests must have a minimum of two functioning extremities (one arm and one leg) to brace themselves during the ride and assist in entering and exiting the ride unit.

ADDITIONAL REQUIREMENT CRITERIA CONTINUED

5. ABILITY TO ENTER/EXIT RIDE WITHIN SPECIFIED PARAMETERS WITHOUT ENDANGERING SELF OR OTHERS.

Explanation: Guest must be able to enter and exit the ride without jeopardizing themselves or others and to assist with their own evacuation if necessary. This may include special arrangements, such as entering through the exit or having someone assist them in boarding. If a guest has to be lifted in and out of the ride unit, this must be accomplished by a responsible person who is accustomed to doing this. For the safety of our operators and guests, our ride operators are instructed not to perform this function.

 MENTAL CAPACITY TO BE AWARE OF HAZARDS, TO SELF OR OTHERS, OR FAILURE TO RIDE IN PRESCRIBED MANNER.

Explanation: Guest must have sufficient awareness to understand the consequences of actions that may lead to injury to self or others.

7. APPROPRIATE OBSERVED BEHAVIOR.

Explanation: Guest demonstrates appropriate observed behavior indicating a willingness and ability to participate and/or follow rider requirements. In addition to basic physical and mental requirements defined above, each ride was evaluated relative to specific temporary conditions which may prevent a guest from safely riding a particular ride. Specific conditions evaluated were:

- Milwaukee brace
- Cervical collar or neck brace
- Broken collarbone
- Full arm cast
- Braced arm cast
- Bilateral abduction leg cast
- Brace between legs.

HEIGHT REQUIREMENTS

Nickelodeon Universe* takes your safety very seriously. For safety reasons, all rides have height requirements. These requirements are clearly marked at the entrance to each ride and attraction, please read carefully to ensure you meet all requirements.

36" TALL OR UNDER 36" TALL WITH A RESPONSIBLE CHAPERONE: Big Rigs/Blue's Skidoo/La Aventura de Azul

36" TALL:

Wonder Pets Flyboa

36" TALL AND UNDER 58" TALL: Pineapple Poppers

39" TALL AND UNDER 52": Rugrats Reptarmobiles

40" TALL:

Anchor Drop Spiral Slides

42" TALL: Splat-O-Sphere

42" TALL OR UNDER 42" TALL WITH A
RESPONSIBLE CHAPERONE:
Back at the Barnyard Hayride/Bubble Guppies Guppy
Bubbler!/Carousel/Diego's Rescue Rider/El Círculo del
Cielo/Ghost Blasters/Swiper's Sweeper

47" TALL OR 42" TALL WITH A RESPONSIBLE CHAPERONE: Pepsi Orange Streak

47" TALL OR 43" TALL WITH A RESPONSIBLE CHAPERONE: Fairly Odd Coaster

47" TALL OR 36" TALL WITH A RESPONSIBLE CHAPERONE: Log Chute

42" TALL OR UNDER MUST BE ACCOMPANIED BY A RESPONSIBLE CHAPERONE 52" TALL IS THE MAX HEIGHT UNLESS ACCOMPANYING CHILD HAS A CHAPERONE: Adventure Bay

HEIGHT REQUIREMENTS CONTINUED

47" TALL:

Backyardigans Swing-Along

48" TALL:

Avatar Airbender/Brain Surge/SpongeBob SquarePants Rock Bottom Plunge/Shell Shock/Shredder's Mutant Masher/Barnacle Blast Zip Line

48" TALL OR 42" TALL WITH A
RESPONSIBLE CHAPERONE:
Crazy Cars
Ghostly Gangplank Ropes Adventure Course

Please read and observe posted rules, regulations, instructions and warnings prior to participation on the attractions. While all amusement attractions have associated risks, certain individuals are at increased risk for injury from these attractions. Please carefully evaluate each attraction to determine if you or members of your party can safely participate. If you would like more information about the abilities our attractions require, see the Rider Safety Signs at each attraction entrance or stop by Guest Services, located near the North entrance of Nickelodeon Universe* by the Carousel. If further information is needed or if a special need is not addressed, please contact Guest Services.

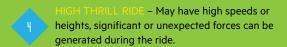
WARNING! Some rides in Nickelodeon Universe are dynamic and thrilling. For your protection, each ride is rated for speed, motion and other special features. Restrictions for guests, due to height or weight, are posted at certain rides. All guests should refer to this Rider Safety Guide and/or the signs posted at each ride entrance and participate responsibly. You should be in good health to ride. You know your physical conditions and limitations, Nickelodeon Universe does not. If you suspect your health could be at risk for any reason or you could aggravate a pre-existing condition of any kind, do not ride. All passenger restraint systems including, but not limited to, lap bars, shoulder harnesses and seat belts, must be positioned and fastened properly to allow you to ride.

KEY SYMBOLS/ RATING SYSTEM



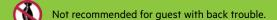
MILD THRILL RIDE – Low to medium speeds, gentle motion and breaking.

MODERATE THRILL RIDE – Low to medium speeds, heights may vary. Moderate or unexpected forces can be generated during the ride.



AGGRESSIVE THRILL RIDE – High speeds or heights, aggressive and unexpected forces generated during the ride. Riders may experience rapid directional changes.

SAMBORS



Not recommended for guest with heart trouble.

Not recommended for guest with neck trouble.

Not recommended for pregnant women.

Not recommended for guest with recent surgery.

RIDE & ATTRACTIONS LISTINGS

| ADVENTURE BAY17 |
|--|
| AVATAR AIRBENDER |
| BACK AT THE BARNYARD HAYRIDE |
| BACKYARDIGANS SWING-ALONG20 |
| BIG RIGS |
| BLUE'S SKIDOO22 |
| BRAIN SURGE |
| BUBBLE GUPPIES GUPPY BUBBLER24 |
| CAROUSEL |
| CRAZY CARS |
| DIEGO'S RESCUE RIDER |
| DUTCHMAN'S DECK ADVENTURE COURSE |
| EL CÍRCULO DEL CIELO |
| FAIRLY ODD COASTER |
| GHOST BLASTERS |
| LA AVENTURA DE AZUL |
| LOG CHUTE |
| PEPSI* ORANGE STREAK |
| PINEAPPLE POPPERS |
| RUGRATS REPTARMOBILES |
| SHREDDER'S MUTANT MASHER |
| SPLAT-O-SPHERE |
| SPONGEBOB SQUAREPANTS ROCK BOTTOM PLUNGE40 |
| SWIPER'S SWEEPER41 |
| TEENAGE MUTANT NINJA TURTLES |
| SHELL SHOCK |
| WONDER PET'S FLYBOAT43 |

ADVENTURE BAY

RIDE RATING: 1



TRIP TIME: 20 minutes

POINTS TO RIDE: 6

Adventure Bay allows guests to join Chase, Marshall and all their PAW Patrol friends in an immersive play area. Adventure Bay includes many features of the show. including the Lookout Tower, and City Hall.

Guests with mobility impairments and their party can access this ride through the exit gate.

In order to participate in Adventure Bay guests must be under 52" tall. Guests under 42" tall must be accompanied by a chaperone.

Guests who are using Adventure Bay should have the ability to support their body.



AVATAR AIRBENDER













TRIP TIME: 45 seconds

POINTS TO RIDE: 6

Ride a 'wave of air' rocking back and forth to reach heights of 70 feet as air and fire forces rage in battle around you! Bend the air waves with Aang on his spinning sled.

Guests with mobility impairments can access the attraction through the exit.

Riders should have the ability to support their body. The rider must be able to maintain an upright and stable position throughout the ride. Riders must have at least one lower extremity to accommodate the restraint system. Due to the nature of the support system, size restrictions may apply.

- Must be 48" tall to ride.

- or weight) due to configuration of the restraint system.



RACK AT THE BARNYARD HAYRIDE













TRIP TIME: 1.5 minutes

POINTS TO RIDE: 3

Take an "udderly" mad dash through the Barnyard with Otis and the rest of the party animals on this family friendly coaster. It's sure to be a wild ride!

Guests with mobility impairments can access the attraction through the ramped exit.

Riders must be able to enter the coaster car, with or without assistance, by climbing two steps, one 7.5" tall and 9.5" tall. The door to the car is 12" wide. The car is also tilted inwards at a 7 degree angle. Riders must have the ability to maintain an upright and stable position. Riders should have at least one lower extremity to accommodate the restraint system. Due to the nature is the restraint system, size restrictions may apply.



RACKYARDIGANS SWING-ALONG

RIDE RATING: 3











TRIP TIME: 2 minutes

POINTS TO RIDE: 3

Swing and fly along with the Backyardigans as you reach heights of up to 27 feet. Let your imagination soar and explore the whimsical world of the Backyardigans without ever leaving your seat!

Guests with mobility impairments can access the attraction through an exit gate.

The seats of this ride are elevated two feet above the ground. The guest (and/or responsible chaperone) must be able to hold the seat steady as they attain a seated position. The restraint system is a horizontal bar that is lowered vertically in front of the rider. The bar is then secured to a strap that is attached to the bottom of the seat. Riders should have the ability to support their upper body due to the forces of this ride. The rider must be able to maintain an upright and stable position. Riders should have at least one lower extremity to accommodate the restraint system. Due to the nature of the restraint system, size restrictions may apply.

BIG RIGS

RIDE RATING: 1



TRIP TIME: 2.5 minutes

POINTS TO RIDE: 3

Hit the road behind the wheel of a kid-sized Big Rig. Motor down the highway, honk your horn and wave to the passersby. Catch you on the flip side, little buddy!

RIDE ACCESS

Guests with mobility impairments can access the attraction through the entrance gate located on the right side of the main ride entrance.

REQUIREMENTS

There are two areas per truck in which guests can sit. The first area is in the cab of the truck, which is enclosed and will only accommodate children. The doorway is 16" wide and 16" off the ground. Riders must be able to enter the cab and maintain an upright and stable position. The second seating area is above the cab, which accommodates both adults and children. The entry is 16" wide and 20" off the ground. Riders in the back area must have at least one lower extremity to accommodate the seat belt.

- Riders must be 36" tall to ride or under 36" tall and accompanied by a responsible chaperone. Children are not allowed to ride on the lap of the chaperone.
- Riders under 36" tall and their chaperones must sit on the upper seat with chaperone on the outside.



BLUE, 2 SKIDOO

RIDE RATING:



TRIP TIME: 1.5 minutes

POINTS TO RIDE: 3

Fly through the air with Blue and Magenta! You can use your on-board control buttons to glide up and down!

RIDE ACCESS

Guests with mobility impairments can access the attraction through the exit gate.


REQUIREMENTS

Riders are seated individually on this attraction.

The rider must be able to maintain an upright and stable position. Riders must have at least one lower extremity to accommodate the restraint system. Responsible persons may need to assist riders in and out of the seat.

 Riders must be 36" tall to ride or under 36" tall and accompanied by a responsible chaperone. Children are not allowed to ride on the lap of the chaperone.

 Due to the circular motion of this ride, individuals who are prone to motion sickness should consider whether or not to ride this attraction.



BRAIN SURGE













TRIP TIME: 1.5 minutes

POINTS TO RIDE: 6

This interactive, circular ride allows guests to be in control of their own movements. Spin round and round, upside down or backwards - each time you ride is different! Feel the Surge as this 16 person thrill ride moves you in every direction.

Guests with mobility impairments can access the attraction through the ride exit.

Seats on the ride are accessible by transporting the rider up a 3" step and a distance of 60" to the seat. Seats are 42" tall from the ride deck, with a width of 20". The rider must be able to step or be lifted on to the ride deck. Due to the forces of this ride and the ride restraint bar, riders must be able to support their upper and lower body. Riders must have at least one lower extremity to accommodate the restraint system. Please note that the elevations of the floor change frequently as you enter and exit the ride.

BUBBLE GUPPIES **GUPPY BUBBLER!**

RIDE RATING: 3



TRIP TIME: 2 minutes

POINTS TO RIDE: 3

Swim into your bubble gondola and soar high above it all, for a Guppy's-eye-view of the deep! And keep a lookout for that playful Bubble Puppy who's always up to something!

Guests with mobility impairments can access the attraction through the exit gate.

- The shell has an opening of 11" at its narrowest point and 18" at

CAROUSEL

RIDE RATING:



TRIP TIME: 2 minutes

POINTS TO RIDE: 3

Take a spin on an old-fashioned carousel, a family favorite.

RIDE ACCESS

Guests with mobility impairments can access the attraction through the exit. The ride is equipped with a ramp that will provide access to the turntable. On the turntable, the chariot's seat can be folded up to expose a set of wheel locks. Most wheelchairs can be locked into place and a seat belt is provided.

REQUIREMENTS

Riders who are ambulatory may ride on the figures provided they can hold the brass pole by grasping the pole with at least one extremity and control their center of gravity or ride on the chariot. The rider must be able to maintain an upright and stable position. Seat belts must be worn by all guests riding on the figures. The seat belt size is due to a weight restriction of 170 lbs. for each moving figure, stationary figures have a larger seat belt and is a safety device for guests under 42" tall.

- Individuals with a history of motion sickness or balance problems should consider whether or not to ride.
- Riders must be 42" tall to ride, under 42" tall must be accompanied by a responsible chaperone. The chaperone must stand next to the figure during the entire ride cycle and needs to stand between the two figures.
- This ride may not accommodate guests of a larger size (height or weight) due to configuration of the restraint system.

CRAZY CARS

RIDE RATING: 3











TRIP TIME: 2.5 minutes

POINTS TO RIDE: 6

Rock out with the Crazy Cars in crazy bumper car action that's totally smashing! Pick your car and let it roll on this rockin' ride!

Guests with mobility impairments can use the exit located across from Wonder Pets Flyboat.

To access the Crazy Cars there is an 11" step down. The side of the car has a height of 15". Guests must be able to enter the floor and the Crazy Cars with assistance from a responsible chaperone. Riders must be able to maintain an upright and stable position. Riders should have at least one lower extremity to accommodate the restraint system. Due to the nature of the restraint system, size restrictions may apply. Guests riding alone must be able to depress a foot pedal and steer the car with a steering wheel.



DIEGO'S RESCUE RIDER













TRIP TIME: 2 minutes

POINTS TO RIDE: 3

Ride along with Rescue Pack on another wild animal rescue adventure! This Rescue Rider bus will swing you round and round to help Diego on his journey.

Guests with mobility impairments can enter the ride through the entrance gate located on the left side of the main ride entrance, or through the exit.

The Rescue Rider can be entered through an opening that is 13.5" off the ground, 9.5" wide at the bottom, 12" at the top and 16" tall. There are 10.5" between the front of the seat and the front knee bar. Riders must be able to get in the Rescue Rider and maintain an upright and stable position. Responsible chaperones may need to assist the rider into and out of the ride. Riders should have at least one lower extremity to accommodate the lap restraint. Due to the nature of the restraint system, size restrictions may apply.

- Riders must be 42" tall to ride or under 42" tall accompanied



EL CÍRCULO DEL CIELO

RIDE RATING:



TRIP TIME: 5-8 minutes

POINTS TO RIDE: 6

Circle high above the crowd with Dora and Boots on our Ferris Wheel. Take in a view of the park from over seven stories high!

RIDE ACCESS

Guests with mobility impairments can access the ride through the ride exit. El Círculo del Cielo is located on level two of Nickelodeon Universe*. It is accessible to guests with mobility impairments by using one of the elevators located:

- Lift provided under ride
- North entrance of Mall of America
- Fast Rotunda in Mall of America

REQUIREMENTS

Each basket is equipped with two doors that only open inward. The clearance of the basket door when open is 11.5" wide at the bottom and 16" wide at the top. The clearance between the open door and the center post is 14". Guests should be able to board and exit the basket either by themselves or with help from a responsible chaperone. The baskets do swing freely and cannot be held motionless when entering.

- Each basket can seat up to six (6) children or four (4) adults.
- Single riders are not allowed
- Riders with a fear of heights should consider the height of this attraction before riding.
- Riders must be at least 42" tall unless accompanied by a responsible chaperone.
- All riders must be able to maintain and upright and stable position.
- Maximum of 680 lbs. per basket.

FAIRLY ODD COASTER













TRIP TIME: 1.5 minutes

POINTS TO RIDE: 6

This hilarious misadventure provides hairpin turns, plummeting spirals and speeding tracks. You'll whirl out of control as you spin through the park with Cosmo and Wanda.

Guests with mobility impairments can access the attraction through the exit gate.

Riders should have the ability to support their body. The rider must be able to maintain an upright and stable position throughout the ride. Riders must have at least one lower extremity to accommodate the restraint system. Due to the nature of the support system, size restrictions may apply.

GHOST BLASTERS

RIDE RATING



TRIP TIME: 3 minutes

POINTS TO RIDE: 6

Ghost Blasters takes you on a slow journey through 11 rooms in the Bleakstone Manor. Along the way you will be able to blast ghosts with the Boo Blaster. Due to the darkness, the ride uses black lighting and strobe lights. Parental discretion is advised.

RIDE ACCESS

Guests with mobility impairments can enter the ride through the exit gate located on the left side of the main ride entrance.

REQUIREMENTS

Riders will have to step up 15.5" off the ground through an opening of 13.5". Responsible chaperones may need to assist riders in and out of their cars. The restraint system on this ride is a horizontal bar that is lowered vertically in front of the rider. Speeds on this ride are two to three mph and riders must be able to maintain an upright and stable position. Due to the use of strobe lights, this ride is not recommended for guests with neurological disorders. Riders should have at least one lower extremity to accommodate the restraint system. If a guest will be using the Boo Blaster, they must have the ability to use one arm and hand.

- 42" tall to ride or under 42" tall must be accompanied by a responsible chaperone.
- Riders with visual impairments may wish to be accompanied.
- Maximum of 550 lbs. per car
- Chaperone must occupy the outside seat.
- Strobe lights are used on this ride.



LA AVENTURA DE AZUL

RIDE RATING: 1



TRIP TIME: 2.0 minutes

POINTS TO RIDE: 3

All aboard for a whimsical journey on Azul, the blue train. Head out on a storybook journey through the world of Dora the Explorer.

Guests with mobility impairments can enter the ride through the exit.

All cars of the train have one 12" step. The guest should be able to climb into the car. Riders must be able to maintain an upright and stable position. Responsible chaperones may need to assist riders in and out of the cars.



LOG CHUTE













TRIP TIME: 5.5 minutes

POINTS TO RIDE: 6

Hang on tight while traveling through an authentic lumber mill as your log boat cascades down a 40' drop to the waiting water below. Prepare yourself to get soaked.

Guests with mobility impairments can enter the ride through the exit located to the far right of the ride entrance adjacent to the photo booth.

Riders should have the ability to support their upper body due to the force of this ride. The rider must be able to maintain an upright and stable position. The interior of the boat has grab bars and foot holds to assist with postural control. Prosthetic devices should be protected from water. Riders should have at least one upper and lower extremity.

- Maximum of four (4) riders per boat.



- The ride has two lift sections that is powered by an electric motor. There is a possibility the boat might stop on the lift in the event of a power failure. Riders would be evacuated and make their way down the lift. Riders must be able to exit the boat and climb down the exit ramp, which is 18" wide. Each lift is positioned at a 25 degree angle. Each rider must be able to climb down the stairs on their own as it would be difficult to be assisted by a responsible chaperone. Riders unable to exit on their own will be carried off on a backboard after all guests have exited.
- Only one non-ambulatory guest is permitted on the ride at any given time.
- The water in the channel is moved by electric pumps. In the
 event of a power failure, riders would be required to evacuate
 their boats in the channel and negotiate narrow passages and
 39 stairs. After all ambulatory riders have been evacuated,
 mobility impaired riders will be evacuated on a backboard.
- Riders with visual impairments may wish to be accompanied.
- Riders may get soaked.
- Maximum weight of 680 lbs. per boat.



PEPSI® ORANGE STREAK













TRIP TIME: 2.5 minutes

POINTS TO RIDE: 6

A spine-tingling ride in a sleek, orange vehicle, this coaster streaks down a twisting, turning track through the entire park, leaving nothing but screams and startled pedestrians in its wake.

This ride is accessible by a wheelchair lift, which is located next to the exit of the ride. The lift has a contact switch to alert the attendant.

Riders should have the ability to support their upper body due to the force of this ride. The rider must be able to maintain an upright and stable position. Riders should have at least one lower extremity to accommodate the restraint system. Due to the nature of the restraint system on this ride, size restriction may apply.

- Riders must be 42" tall. Riders under 47" tall must be



- The ride has two lift sections that are powered by an electric motor. There is a possibility the train might stop on the lift in the event of a power failure. Riders would be evacuated and make their way down the lift. Riders must be able to exit the train and climb down the exit ramp, which is 18" wide. The first lift is positioned at a 25 degree angle and has 65 steps. The second lift is positioned at a 25 degree angle and has 47 steps. Each rider must be able to climb down the stairs on their own as it would be difficult to be assisted by a responsible chaperone. Riders unable to exit on their own will be carried off in a stair chair after all guests have exited.
- Riders with visual impairments may wish to be accompanied.
- This ride may not accommodate guests of a larger size (height or weight) due to configuration of the restraint system.



PINEAPPLE POPPERS

RIDE RATING: 1



TRIP TIME: 3 minutes

Jumpin' Jellyfish! If you like to bounce up and down and sideways, hop inside the SpongeBob SquarePants famous pineapple house! Jump to your heart's content in this bright orange oversized pineapple.

Guests with mobility impairments can access the attraction through the exit.

Riders must have both lower extremities to participate in this attraction. Guests should be able to stand and maintain their balance during the motion of the air mattress.



RUGRATS REPTARMOBILES

RIDE RATING: 3













TRIP TIME: 2 minutes

POINTS TO RIDE: 3

The Rugrats are at it again - and now you can join them in the driver's seat! Race around in your very own kid-sized bumper car made especially for Rugrats-sized visitors.

Guests with mobility impairments can access the attraction through the ride exit.

Riders must be able to maintain an upright and stable position. Riders should have at least one lower extremity to accommodate the restraint system. Due to the nature of the restraint system, size restrictions may apply. Guests driving alone must be able to depress a foot pedal and steer the car with a steering wheel.



SHREDDER'S MUTANT MASHER













TRIP TIME: 2 minutes

POINTS TO RIDE: 6

It's mutation mayhem when Shredder sends you reeling skyward on a spinning, swinging device of doom!

Guests with mobility impairments can access the attraction through the exit inside of GEAR. There is a lift for non-ambulatory guests that must be operated by Nickelodeon Universe personnel, maximum capacity for lift is 2 people.

Riders must have at least one lower extremity to accommodate the restraint system. Guests must be able to transfer independently, or with the help of an escort, into the ride unit. The seat is 25" from the floor, and the seat horn is 31" from the floor. The seat is 18" wide and 40" tall.



SPLAT-O-SPHERE











TRIP TIME: 1.75 minutes

POINTS TO RIDE: 6

Take your thrill level up a notch as you graduate to the next step in ride excitement! Be sent 60 feet straight up and then back down to the ground in a series of different motions.

Guests with mobility impairments can access the attraction through the ride exit.

Riders should have the ability to support their body. The rider must be able to maintain an upright and stable position throughout the ride. Riders must have at least one upper extremity and one lower extremity to accommodate the restraint system. Due to the nature of the support system, size restrictions may apply.

- Guests must be 42" tall.

- Riders with visual impairments may wish to be accompanied.



SPONGEBOB SQUAREPANTS ROCK BOTTOM PLUNGE













TRIP TIME: 1.75 minutes

POINTS TO RIDE: 6

This coaster lifts you up toward the surface, then Turns you head over heels with intense loops, Spirals and 90-degree turns. Twist and turn through Creepy caverns and bright Bikini Bottom scenes, then screech to a halt at the Bikini Bottom bus stop.

Guests with mobility impairments can access the Attraction through the ride exit.

Riders should have the ability to support their body.

The rider must be able to maintain an upright and stable position throughout the ride. Riders must have At least one lower extremity to accommodate the Restraint system. Due to the nature of the support System, size restrictions may apply.

- prone to motion sickness should consider whether or not to
- Guests must be 48" tall.

SWIPER'S SWEEPER













TRIP TIME: 1.5 minutes

Climb aboard for a wild whip of a ride...but look out! Swiper is after your stuff! As your vehicle zips around, Swiper "reaches" out to grab you, but you're too fast for him.

Guests with mobility impairments can access the attraction through the ride exit.

Riders enter the car on the outside edge, which Is 18" tall, 11" wide and 30" across. Because of The forces experienced during this ride, riders must be able to maintain an upright and stable position while riding.



TEENAGE MUTANT NINJA TURTLES SHELL SHOCK













TRIP TIME: 2.25 min

Climb into your shell and take to the air! Be like a ninja turtle as each movement of the controls allows you to flip, fly, and twist through the air at dizzying speeds.

Guests with mobility impairments can access the attraction through the ride exit.

Seats for the ride are 31.5" tall from the floor, and 17.5" wide. The rider must be able to be seated independently. or with the help of a companion. Due to the forces of this ride, riders must be able to support their upper body, and maintain an upright and stable position throughout the ride. Riders must have at least one lower extremity to accommodate the restraint system. Due to the nature of the restraint system, size restrictions may apply.

- prone to motion sickness should consider whether or not to
- Riders must be 48" tall to ride.

WONDER PET'S FLYBOAT













TRIP TIME: 1.5 minutes

Hop aboard the Wonder Pets' fantastical Flyboat and let it lift you 20 feet above the park, then bounce you up and down until you make a soft landing.

Guests with mobility impairments can access the attraction through the ride exit.

The ride is elevated 28.5" off the ground. The ride contains six seats, two being larger, which are at each end and are 18.5". The four seats in the center are 15.5" wide. Responsible chaperones may need to assist riders on and off the ride. Riders must have the ability to maintain and upright and stable position. Riders should have at least one lower extremity to accommodate the safety restraints. Due to the nature of the restraint system on this ride, size restrictions may apply.

- Guests must be 36" tall.



DUTCHMAN'S DECK ADVENTURE COURSE

Experience Dutchman's Deck – the ultimate adventure course. Reach new heights on the Ghostly Gangplank, challenging guests to climb 56' above Nickelodeon Universe*. Then take the plunge on Anchor Drop, a spiral slide experience that will have you winding down to the ground. If you're ready for more, take flight on Barnacle Blast—the longest indoor zip line in North America that will send you soaring 55 feet above the park.

*Attractions not included in Nickelodeon Universe unlimited ride wristband price. Additional charges apply.



ATTRACTION ACCESS

Guests with mobility impairments can access the attraction for viewing by using the elevator located at the West Entrance of Nickelodeon Universe. Please note that this attraction is not wheelchair accessible to participate.

ANCHOR DROP REQUIREMENTS:

Due to stair access of Anchor Drop, guests must have use of both lower extremities to access slide.

- Participants must be 40" tall to participate.
- Maximum weight is 300 lbs.
- Participants must use a mat when sliding.
- Single riders only.
- Participants must slide feet first, keeping arms close to body.
 Do not use feet or arms to stop or brake while sliding.
- Participants with a fear of heights should be aware that this attraction reaches a height of 60 feet.
- Loose articles are not allowed on this attraction. Guests should leave medical devices with a non-participating member of the party or in lockers provided.

BARNACLE BLAST ZIP LINE REQUIREMENTS:

Due to the nature of this climbing attraction, guests must be able to support their upper and lower body. Participants must have use of both lower extremities to access the attraction landings.

- Participants must be 48" tall to participate Maximum weight is 300 lbs.
- Never tamper with harness buckles or overhead tracking system.
- Participants must wear secure closed toe and heel shoes while participating. Sandals and flip flops are not allowed.
 Participants cannot wear dresses or skirts on this attraction.
- Participants with a fear of heights should be aware that this attraction reaches a height of 56 feet.
- Long hair must be secured back.
- Loose articles are not permitted on this attraction. Guests should leave medical devices with a non-participating member of the party or in lockers provided.

GHOSTLY GANGPLANK REQUIREMENTS

Due to the nature of this climbing attraction, guests must be able to support their upper and lower body. Participants must have the use of both lower extremities and one upper extremity, including the ability to grasp, to access the attraction landings.

- Participants must be 48" tall to participate without a chaperone and 42" tall to participate with a chaperone.
 Required chaperone must pay.
- Maximum weight is 300 lbs.
- Never tamper with harness buckles or overhead tracking system.
- Participants must wear secure closed toe and heel shoes while participating. Sandals, flip flops and high heels are not allowed.
 Participants cannot wear dresses or skirts on this attraction.
- Participants with a fear of heights should be aware that this attraction reaches a height of 56 feet.
- Participants with visual impairments may wish to be accompanied by a chaperone.
- Loose articles are not allowed on this attraction. Guests should leave medical devices with a non-participating member of the party or in lockers provided.





APPROVED RIDES & ATTRACTIONS

| | | ' | NI HALS |
|---------------------------|---|---|------------|
| 36" tall to ride alone | | Big Rigs | |
| | | Blue's Skidoo | |
| | | La Aventura de Azul | |
| 36" tall to ride | | Adventure Bay | |
| | | Wonder Pet's Flyboat | |
| | | Log Chute [*] | |
| | | Pineapple Poppers | |
| 39" tall to ride | | Rugrats Reptarmobiles | |
| 40" tall to ride | | Anchor Drop Spiral Slides | |
| | | Back at the Barnyard Hayride | |
| | | Bubble Guppies Guppy Bubbler! | |
| | | Carousel | |
| 42" tall to ride alone | | Diego's Rescue Rider | |
| | | El Círculo del Cielo | |
| | | Ghost Blasters | |
| | | Swiper's Sweeper | |
| | | Crazy Cars | |
| 42" tall | | Ghostly Gangplank Ropes Course | |
| to ride | | Pepsi [®] Orange Streak | |
| | | Splat-O-Sphere | |
| 43" tall to ride | | Fairly Odd Coaster [*] | |
| 47" tall to ride | | Backyardigans Swing-Along | |
| | | Avatar Airbender | |
| | | Barnacle Blast Zip Line | |
| | | Brain Surge | |
| | | Shredder's Mutant Masher | |
| 48" tall to ride | | SpongeBob SquarePants Rock Bottom Plunge | |
| | | Teenage Mutant Ninja Turtles Shell Shock | |
| | _ | *With | a chaperon |

| Guest Name: | | |
|--------------------------|----|--|
| Guest Height: | | |
| Valid Dates (One Month): | to | |
| Park Signature: | | |
| Issue Date: | | |